

BACPMR1

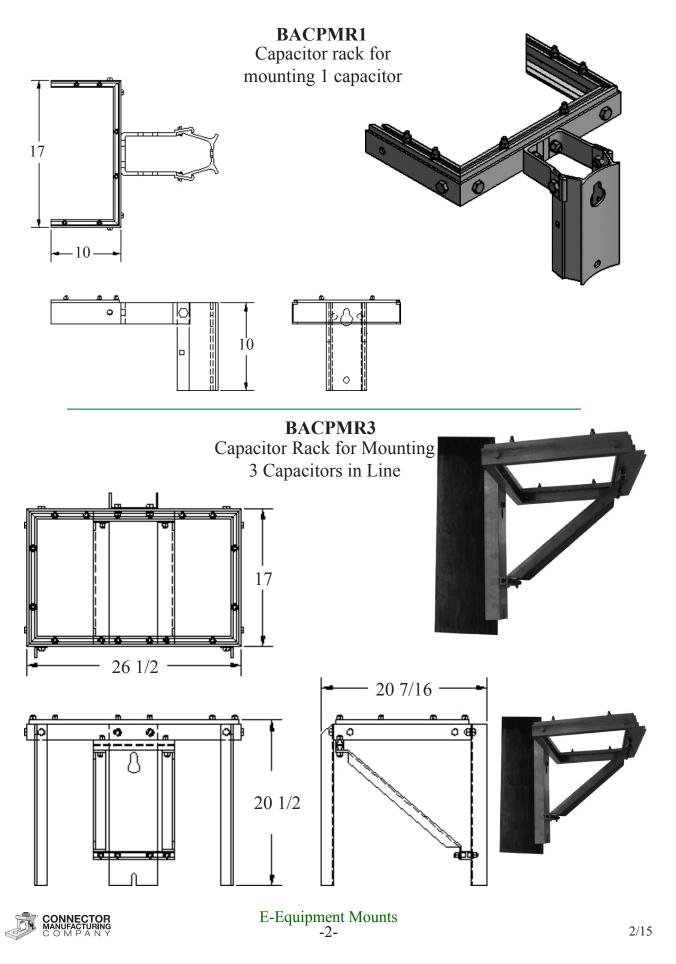
BACPMR3

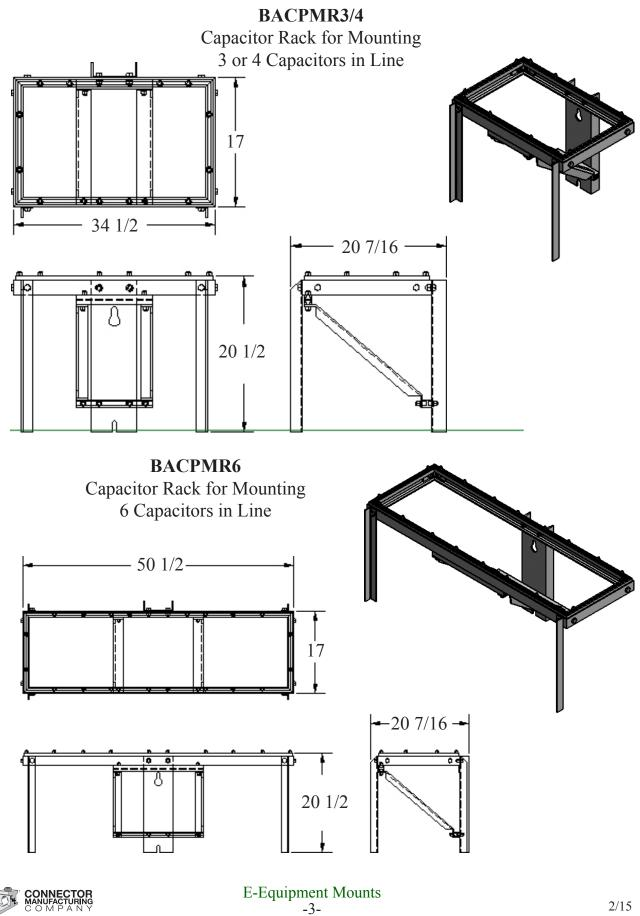
BACPMR6

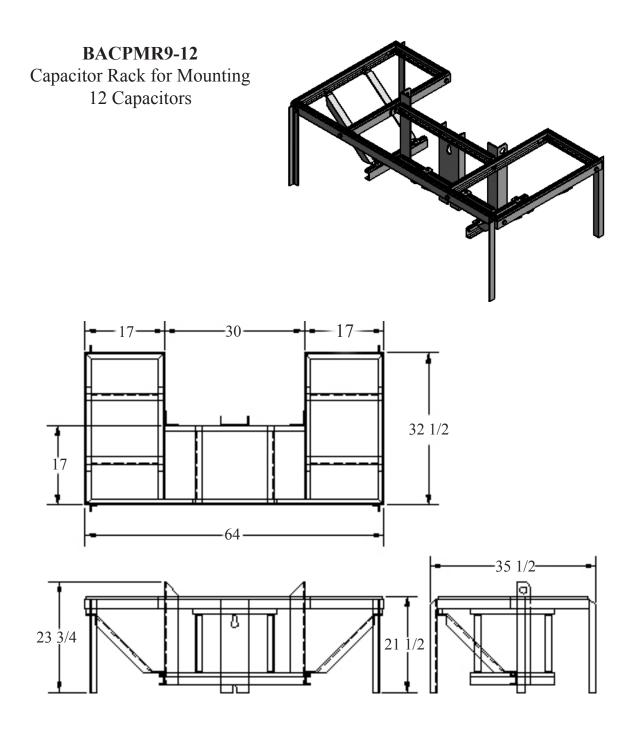
Catalog Number	Description
BACPMR1	For mounting single capacitor.
BACPMR3	For mounting up to 3 capacitors in line.
BACPMR3/4	For mounting up to 3 or 4 capacitors in line.
BACPMR6	For mounting up to 6 capacitors in line.
BACPMR9	For mounting up to 9 capacitors on pole.
BACPMR9-12	For mounting 9 to twelve (12) capacitors on pole.
BAOSJB	Mounting bracket for oil switches and junction box.
BAOSMB	Mounting bracket for oil switches. Comes with two galvanized 3/8" bolts and two 1/2" bolts.

- Aluminum Capacitor Racks are constructed of 2 inch web channel and a T-slot (for 3/8" hot dipped galvanized steel bolts, supplied) combined in one complete extrusion.
- All have a connector for #6, soft copper (standard).
- The racks have 6" aluminum channel bolted to it for strength. Channel is pre-punched with keyholes for 3/4" thru-bolts (bolts not provided) for pole mounting.
- Racks come with two (2) mounting angle legs for stability while assembling capacitors on the ground which fold up when pole mounted.



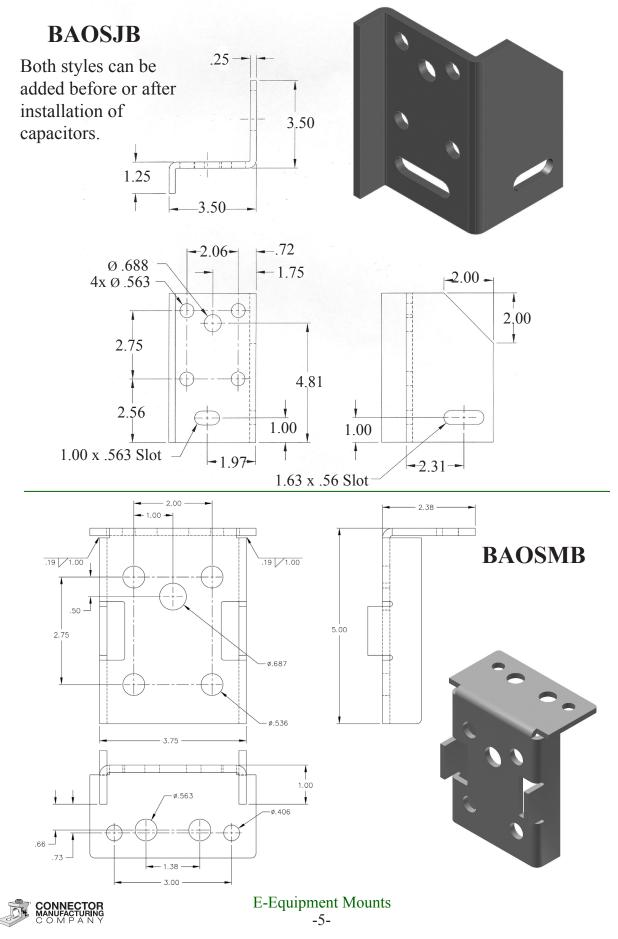




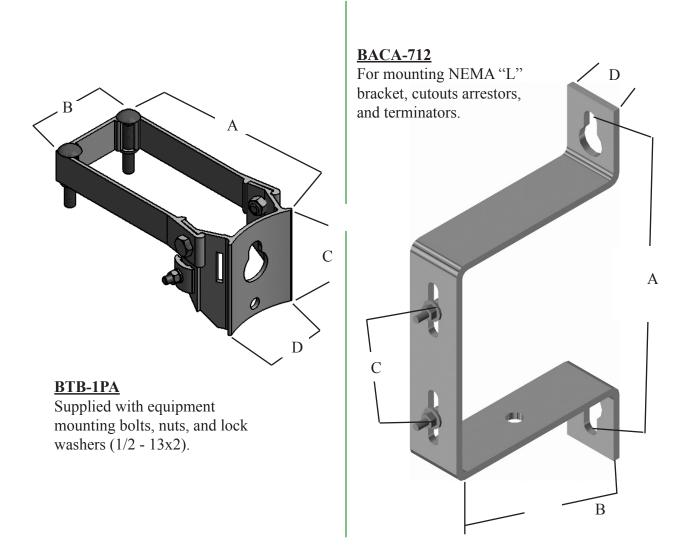




OIL SWITCH MOUNTING BRACKET



DISTRIBUTION SINGLE-PHASE BRACKETS For Mounting Cutouts, Arrestors, and Potheads



Catalog Number	Α	В	С	D	Weight
BTB-1PA	12"	4.75"	5"	4"	2.5 lbs
BACA-712	12"	7"	3.5"	2"	1.25 lbs

• Brackets are made for mounting to pole with 5/8" thru-bolt and 1/2" lag screw (not supplied).

• Mounting bolts, nuts, and lock washers are hot dip galvanized.



E-Equipment Mounts -6-

DISTRIBUTION SINGLE-PHASE BRACKETS For Mounting Two Pieces of Equipment Cutouts, Arrestors, and Potheads

RUS Approved

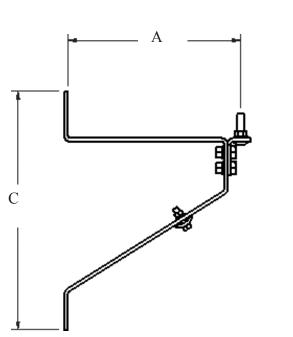
В

æ

U

- Supplied with mounting bolts, nuts, and lock washers (1/2 x 2)
- Bracket made for mounting to pole with 5/8" thrubolts (not supplied).
- Mounting bolts, nuts, and lock washers are hot dip galvanized.

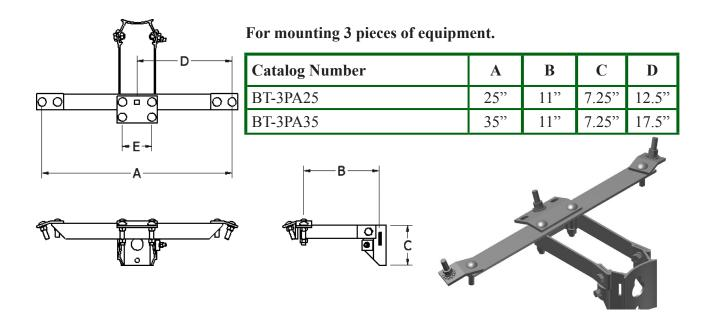
Catalog Number	Α	В	С	Std. Pkg.
BACA 126	12"	6"	17"	10
BACA 1710	17"	10"	17"	5



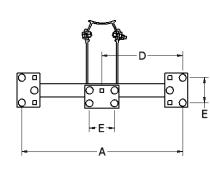


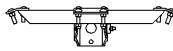
DISTRIBUTION THREE-PHASE BRACKET For Mounting 3 or 6 Pieces of Equipment Pothead, Arrestors, Cable Terminators

- Supplied with equipment mounting bolts, nuts, and lock washers $(1/2 \times 2)$.
- Bracket made for mounting to pole with 5/8" thru-bolt and a 1/2" lag screw, (not supplied).
- Mounting bolts, nuts, and lock washers are hot dipped galvanized.

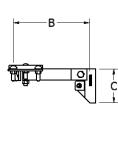


For mounting 6 pieces of equipment.





Catalog Number	Α	В	С	D	Е
BT-6PA25	25"	11"	7.25"	12.5"	3.75"
BT-6PA35	35"	11"	7.25"	17.5"	3.75"
BT-6PA35-6	35"	11"	7.25"	17.5"	6"

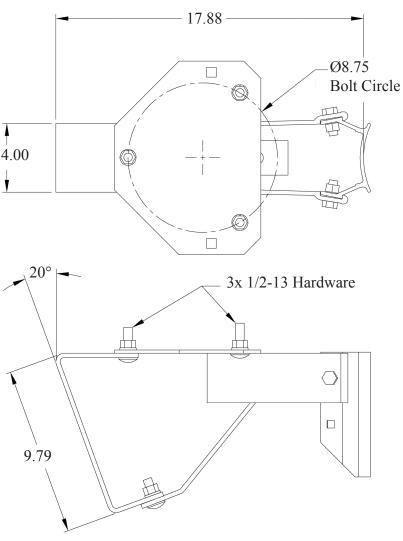




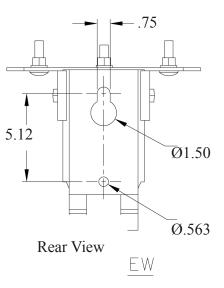


E-Equipment Mounts -8-

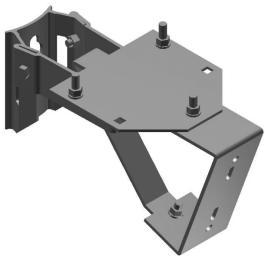
DISTRIBUTION SINGLE-PHASE HEAVY DUTY BRACKET For Mounting Intermediate or Distribution Arrestors With Solid Blade Disconnect Switches or Fused Disconnects



BT1CDA

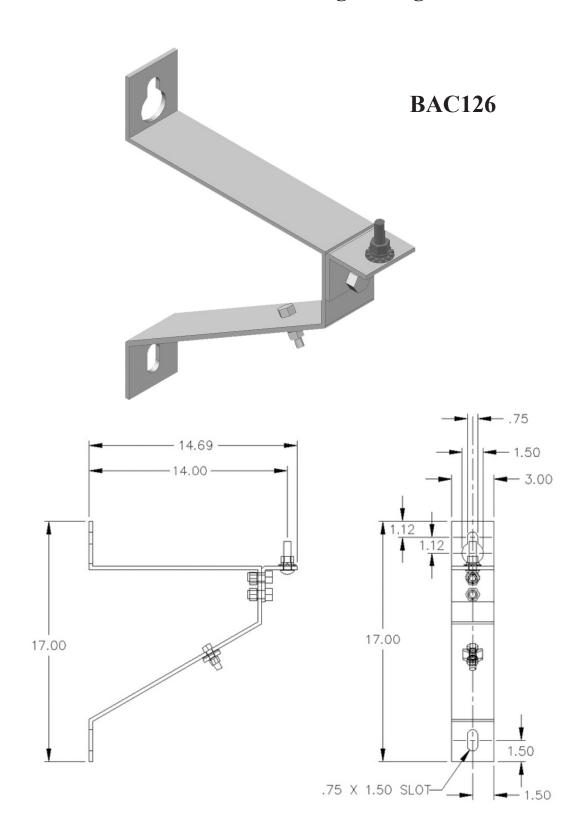


- Made with high strength 6061-T6 aluminum alloy.
- Ground lugs supplied (standard).
- Switch mounting faces adjustable to 20 degrees or 0 degrees.
- Provisions for mounting one intermediate class arrestors or two distribution class arrestors.
- Mounting hardware is hot dipped galvanized.





DISTRIBUTION SINGLE-PHASE BRACKET For Mounting Single Cutouts or Combination Cutout Lightening Arrestors



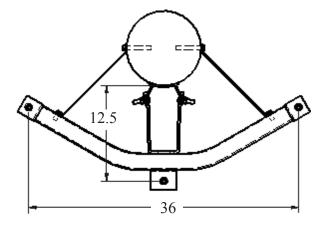


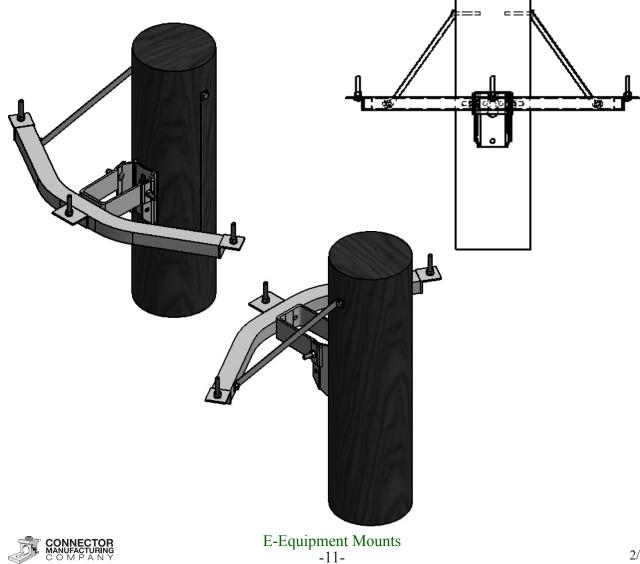
E-Equipment Mounts -10-

— DISTRIBUTION 3 PHASE EQUIPMENT MOUNT= For Mounting Cutouts or Arrestors

BT3C-36

- Braces mount to sides of pole with lag bolts (not supplied).
- High strength 6061-T6 aluminum alloy.
- Grounding lugs supplied (standard).
- Completely assembled (standard).
- Hardware hot dipped galvanized.

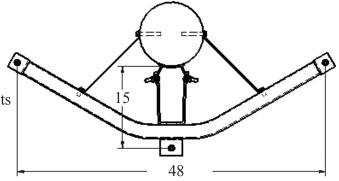


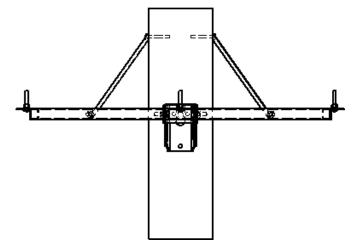


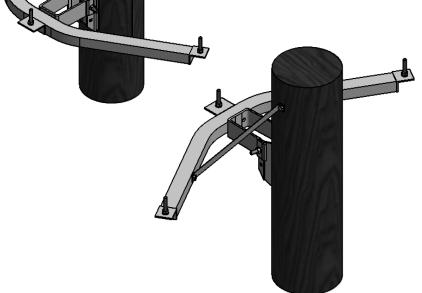
DISTRIBUTION 3 PHASE EQUIPMENT MOUNT _____ For Mounting Cutouts or Arrestors



- Braces mount to sides of pole with lag bolts (not supplied).
- High strength 6061-T6 aluminum alloy.
- Grounding lugs supplied (standard).
- Completely assembled (standard).
- Hardware hot dipped galvanized.





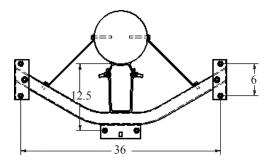


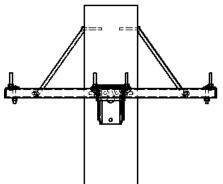


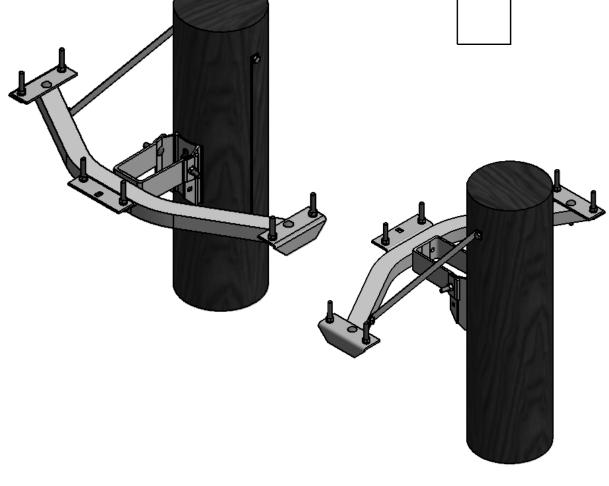
DISTRIBUTION 3 PHASE EQUIPMENT MOUNT = For Mounting Cutouts and Arrestors

BT3CA-36

- Braces mount to sides of pole with lag bolts (not supplied).
- High strength 6061-T6 aluminum alloy.
- Grounding lugs supplied (standard).
- Completely assembled (standard).
- Hardware hot dipped galvanized.

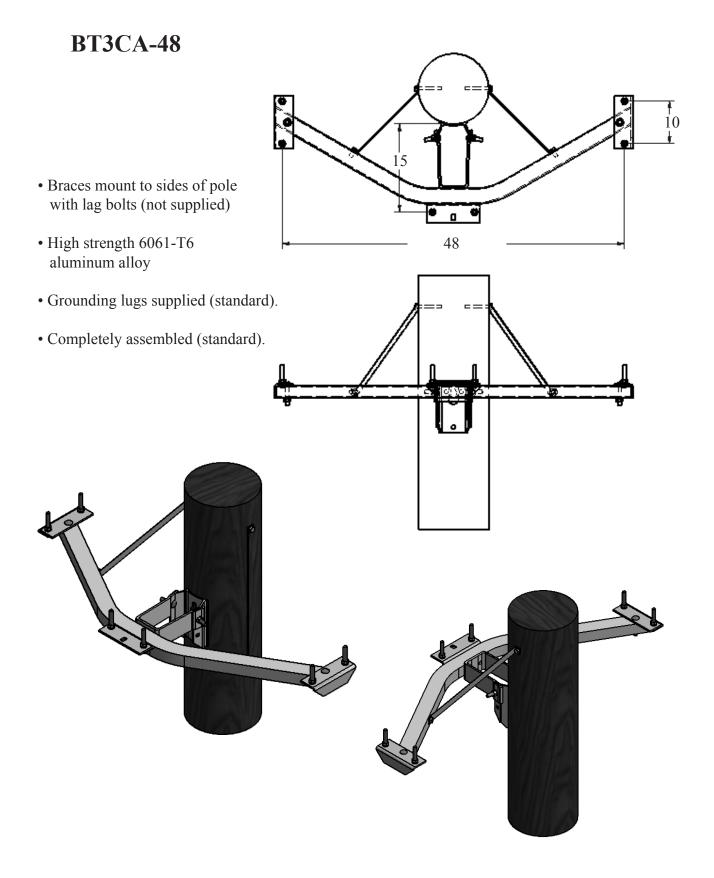




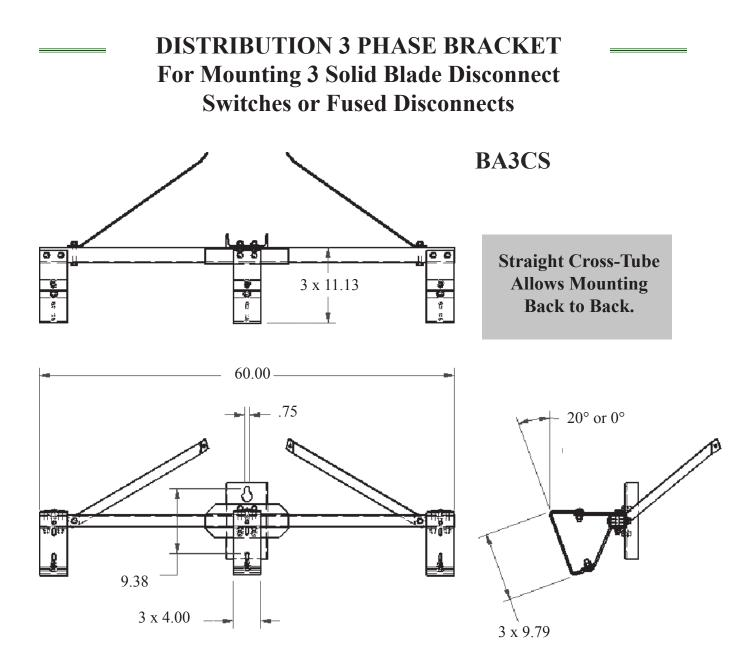




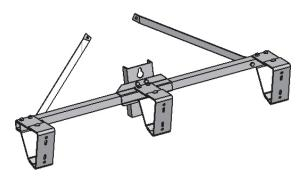
DISTRIBUTION 3 PHASE EQUIPMENT MOUNT For Mounting Cutouts and Arrestors







- Made with high strength 6061-T6 aluminum alloy.
- Ground lugs supplied (standard).
- Switch mounting faces adjustable to 20 degrees or 0 degrees.
- Provisions for mounting three intermediate class arrestors or six distribution class arrestors.
- Mounting hardware is hot dipped galvanized.
- Straight design allows back to back mounting.

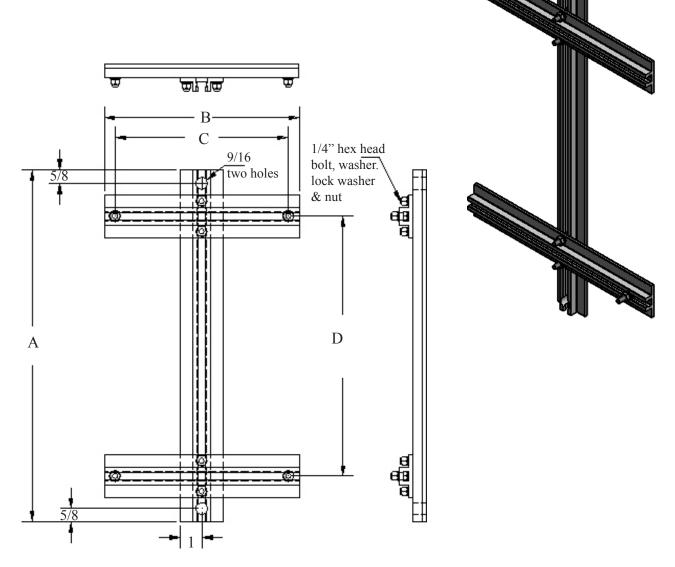




MULTI PURPOSE CABINET MOUNTING BRACKETS

T-Slot adjustable multi-purpose mounting bracket for cabinets or other light duty enclosures.

Bracket is designed for attaching to poles or walls.

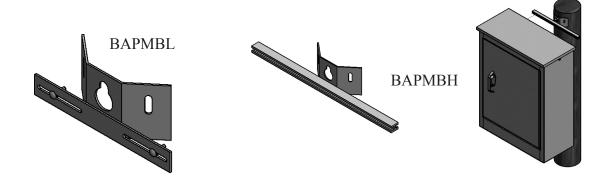


Catalog Number	А	В	С	D
BCB-1218	22.25	13.0	1.0 to 12.0	2.0 to 18.0
BCB-1624	28.25	17.0	1.0 to 16.0	2.0 to 24.0
BCB-1830	34.25	19.0	1.0 to 18.0	2.0 to 30.0



E-Equipment Mounts -17-

POLE AND FLAT SURFACE MOUNTING BRACKETS



Catalog Number	Description	Material
BAPMBL	11 1/2" light duty bar with 2 nuts & bolts	1/8" Aluminum
BAPMBL-7	7" light duty bar with 2 nuts & bolts	1/8" Aluminum
BAPMB-7	7" heavy duty bar with 2 nuts & bolts	3/16" Aluminum
BAPMB	11 1/2" heavy duty bar with 2 nuts & bolts	3/16" Aluminum
H-Bar 3/8" - 96	2 way H-bar 96" long for 3/8" bolts	Aluminum
BA3PMBH-?	BAPMB with H-bar. Tell us how long (in inches)	3/16" Plate & 3/8 H- Bar
BA3PMBH-14	14" H-bar welded on 3/16" pole bracket	3/8 H-Bar & Plate
BA3PMBH-24	24" H-bar welded on 3/16" pole bracket	3/8 H-Bar & Plate
BA5PMBH-?	BAPMB with H-bar. Tell us how long (in inches)	3/16" Plate & 1/2 H- Bar
BA5PMBH-14	14" H-bar welded on 3/16" pole bracket	1/2 H-Bar & Plate
BA5PMBH-24	24" H-bar welded on 3/16" pole bracket	1/2 H-Bar & Plate
BA-101	1 L - Bracket - No nuts or bolts	1/8" Aluminum
BA-102	2 L - Brackets - No nuts or bolts	1/8" Aluminum
BA-103	2 L - Bracket & one Hanger Bracket - No nuts or bolts	1/8" & .090" Aluminum
BAFMB	For mounting to flat surface	Aluminum
BA3FMBH-24	24" H-bar welded on 3/16" pole bracket	3/8 H-Bar & Plate

Application:

Pole and flat mounting brackets are for mounting a variety of equipment enclosures to poles and flat surfaces. The base plate, angled or flat, measures 4" (H) x 9" (L) and is slotted (1 1/4" x 7/16") for use with stainless steel banding or lag screws, and is keyholed (1 1/4" x 5/8") for centering and hanging.

Features:

BAPMBC Plate with 6" flat bar with (2) 3/8" holes for mounting H-bar to pole or flat surface. This bracket is designed to mount any length H-bar.



STANDOFF BRACKETS

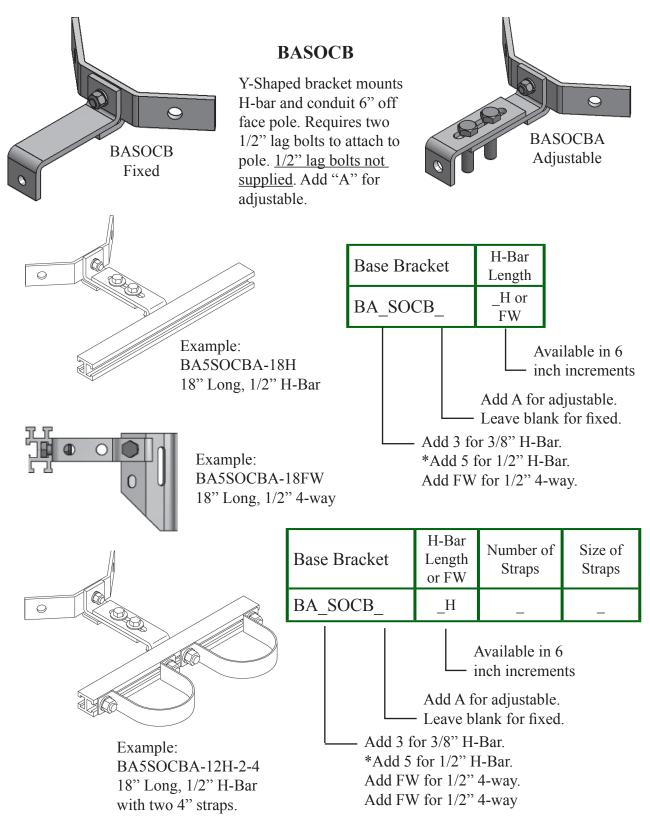
How to Order

B A size see below H-length	# size
Barfield	
Aluminum	
H-Bar Size 3 for 3/8 Hardware 5 for 1/2 Hardware Bracket Type	
H-Bar Length FW (4-way) Length If Supplied with Conduit Straps No. of Conduit Straps	
Conduit Strap Diameter	

BA PMB	Example: BA3PMB -18
BAFMB	BA3SOC17 2-3
BASOCB	
BASOCBA	
BA SOCJ	
BA SOCP	



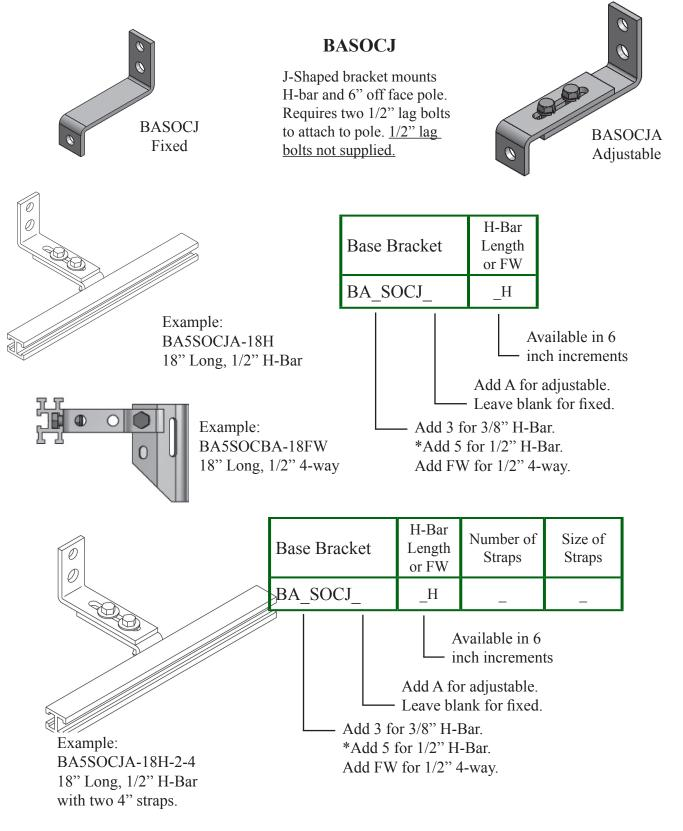
= CONDUIT STANDOFF BRACKETS - POLE MOUNT



* If no size is entered, H-Bar will be 1/2"



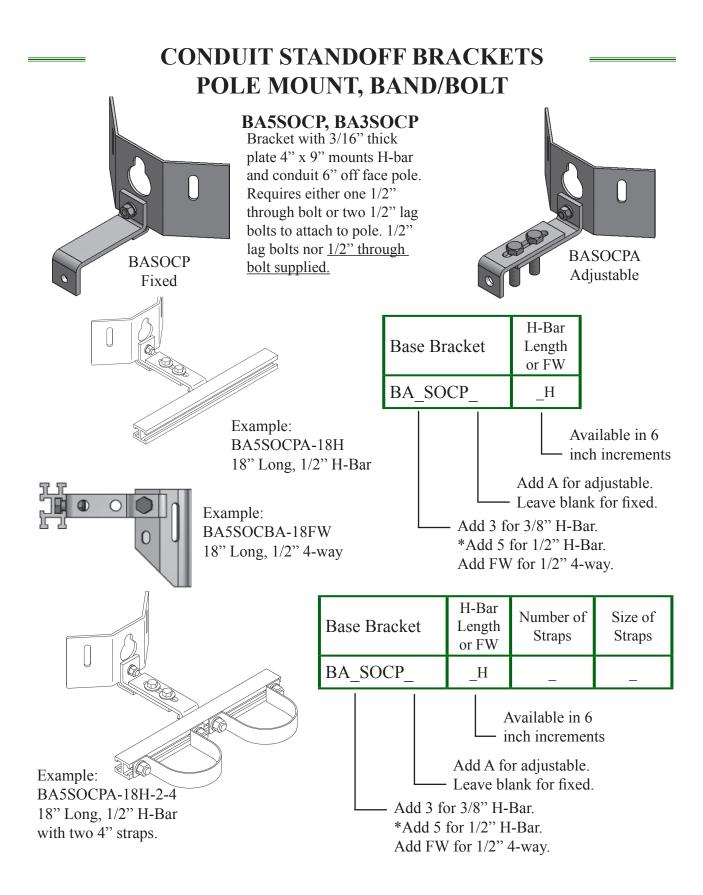
CONDUIT STANDOFF BRACKETS



* If no size is entered, H-Bar will be 1/2"



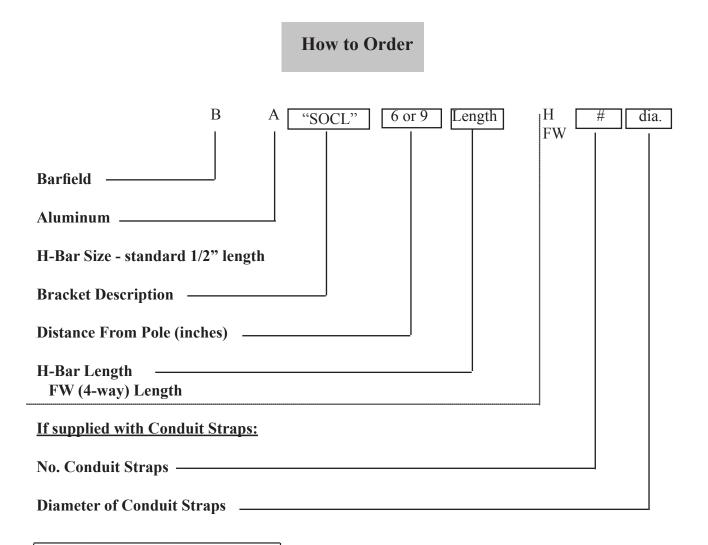
E-Equipment Mounts -21-



* If no size is entered, H-Bar will be 1/2"



STANDOFF BRACKETS WITH H-BAR




Example: BASOCL6-36 BASOCL6-36-3-6



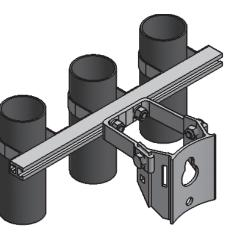
E-Equipment Mounts -23-

6" STAND OFF BRACKET WITH H-BAR

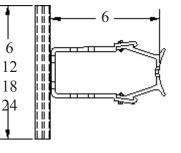


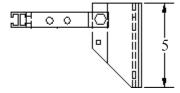
BASOCL6-H X-X with conduit strap.

BASOCL6-H



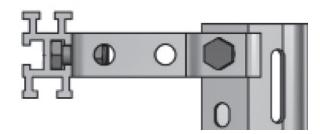
See pages E-25 and E-26 for ordering with condit straps.





Catalog Number	Description
BASOCL6	Stand off bracket with interlocking extrusions. Mounts H-bar and conduit 6" off face pole. Requires one 1/2" through bolt and one 1/2" lag bolt to attach to pole. 1/2" lag bolt and 1/2" through bolt (not supplied).
BASOCL6-6H	Standoff bracket with 6" H-Bar
BASOCL6-12H	Standoff bracket with 12" H-Bar
BASOCL6-18H	Standoff bracket with 18" H-Bar
BASOCL6-24H	Standoff bracket with 24" H-Bar

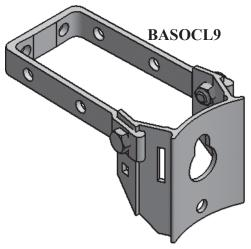
*Replace suffix H with FW for optional 1/2" 4-way bar.

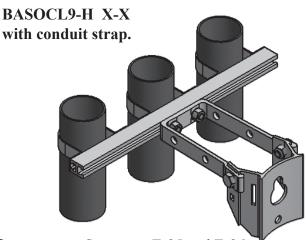


Example: 1/2" 4-way



9" STANDOFF BRACKET





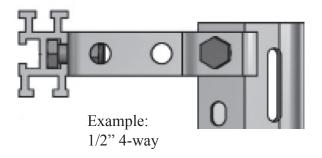
BASOCL9-H

See pages E-25 and E-26 for ordering with condit straps.

6 12 18 24	Catalog Number	Description
	BASOCL9	Stand off bracket with interlocking extrusions. Mounts H-bar and conduit 9" off face pole. Requires one 1/2" through bolt and one 1/2" lag bolt to attach to pole. (1/2" lag bolt and 1/2" through bolt not supplied).
	BASOCL9-6H	Standoff bracket with 6" H-Bar
	BASOCL9-12H	Standoff bracket with 12" H-Bar
	BASOCL9-18H	Standoff bracket with 18" H-Bar
	BASOCL9-24H	Standoff bracket with 24" H-Bar

f bracket with 24" H-Bar

*Replace suffix H with FW for optional 1/2" 4-way bar.





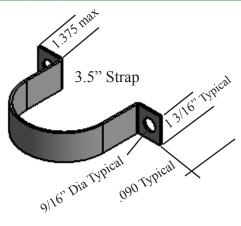
E-Equipment Mounts -25-

;

1/2" CONDUIT STRAP KITS

Conduit strap kit includes conduit strap, two 1/2" bolts, two 1/2" lock washers, and two 1/2" nuts.

Catalog Number	Size	ID	Width	Length	Hole Size
BA5CSB-1	1"	1 1/4"	1 3/6	4 1/2"	9/16"
BA5CSB-2	2"	2 3/8"	1 3/16	5 1/8"	9/16"
BA5CSB-2.5	2.5"	2 7/8"	1 3/16	5 3/8"	9/16"
BA5CSB-3	3"	3.5"	1 3/16	6 1/4"	9/16"
BA5CSB-3.5	3.5"	4"	1 3/16	6 3/4"	9/16"
BA5CSB-4	4"	4.5"	1 3/16	7 1/4"	9/16"
BA5CSB-5	5"	5 3/8"	1 3/16	8 1/4"	9/16"
BA5CSB-6	6"	6 5/8"	1 3/16	9 3/8"0	9/16"



1/2" CONDUIT STRAPS

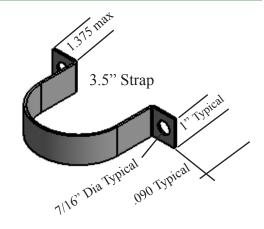
Conduit strap only. Strap does not come with bolts, lock washers, and nuts. Straps have 9/16" hole for a 1/2" bolt.

Catalog Number	Size	ID	Width	Length	Hole Size
BA5CS-1	1"	1 1/4"	1 3/16	4 1/2"	9/16"
BA5CS-2	2"	2 3/8"	1 3/16	5 1/8"	9/16"
BA5CS-2.5	2.5"	2 7/8"	1 3/16	5 3/8"	9/16"
BA5CS-3	3"	3.5"	1 3/16	6 1/4"	9/16"
BA5CS-3.5	3.5"	4"	1 3/16	6 3/4"	9/16"
BA5CS-4	4"	4.5"	1 3/16	7 1/4"	9/16"
BA5CS-5	5"	5 3/8"	1 3/16	8 1/4"	9/16"
BA5CS-6	6"	6 5/8"	1 3/16	9 3/8"	9/16"

3/8" CONDUIT STRAP KITS

Conduit strap kit includes conduit strap, two 3/8" bolts, two 3/8" lock washers, and two 3/8" nuts.

Catalog Number	Size	ID	Width	Length	Hole Size
BA3CSB-1	1"	1 1/4"	1	4 1/2"	7/16"
BA3CSB-2	2"	2 3/8"	1	5 1/8"	7/16"
BA3CSB-2.5	2.5"	2 7/8"	1	5 3/8"	7/16"
BA3CSB-3	3"	3.5"	1	6 1/4"	7/16"
BA3CSB-3.5	3.5"	4"	1	6 3/4"	7/16"
BA3CSB-4	4"	4.5"	1	7 1/4"	7/16"
B3CSB-5	5"	5 3/8"	1	8 1/4"	7/16"
BA3CSB-6	6"	6 5/8"	1	9 3/8"0	7/16"



3/8" CONDUIT STRAPS

Conduit strap only. Strap does not come with bolts, lock washers, and nuts. Straps have 7/16" hole for a 3/8" bolt.

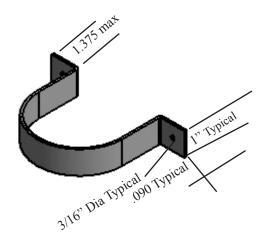
Catalog Number	Size	ID	Width	Length	Hole Size
BA3CS-1	1"	1 1/4"	1	4 1/2"	7/16"
BA3CS-2	2"	2 3/8"	1	5 1/8"	7/16"
BA3CS-2.5	2.5"	2 7/8"	1	5 3/8"	7/16"
BA3CS-3	3"	3.5"	1	6 1/4"	7/16"
BA3CS-3.5	3.5"	4"	1	6 3/4"	7/16"
BA3CS-4	4"	4.5"	1	7 1/4"	7/16"
BA3CS-5	5"	5 3/8"	1	8 1/4"	7/16"
BA3CS-6	6"	6 5/8"	1	9 3/8"	7/16"



CONDUIT STRAPS

CONDUIT STRAPS - NAIL HOLE:

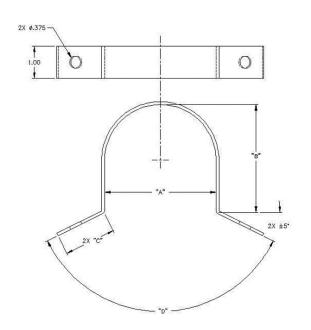
Conduit strap only. Straps do not come with nails. Straps have 3/16 hole to accept nails for mounting.



Catalog Number	Size	ID	Width	Length	Hole Size
BACSN-2	2"	2 3/8"	1 3/16"	5 1/8"	3/16"
BACSN-2.5	2.5"	2 7/8"	1 3/16"	5 3/8"	3/16"
BACSN-3	3"	3.5"	1 3/16"	6 1/4"	3/16"
BACSN-3.5	3.5"	4"	1 3/16"	6 3/4"	3/16"
BACSN-4	4"	4.5"	1 3/16"	7 1/4"	3/16"
BACSN-5	5"	5 3/8"	1 3/16"	81/4"	3/16"
BACSN-6	6"	6 5/8"	1 3/16"	9 3/8"	3/16"

U-GUARD STRAPS:

Conduit strap only. Straps do not come with nails. Straps have 3/16 hole to accept nails for mounting.





Catalog Number	Dim A	Dim B	Dim C	Dim D
BA3CS-2-120	2.20"	2.38"	1.39"	150"
BA3CS-3-120	3.45"	3.35"	1.60"	120"
BA3CS-4-120	4"	4.25"	1.34"	110"



POWER-LOCK BANDING SYSTEM

BAD1PLK -

3/4" width .030 thickness type 201 stainless steel band minimum tensile strength 95,000 PSI and 45,000 PSI minimum yield strength.

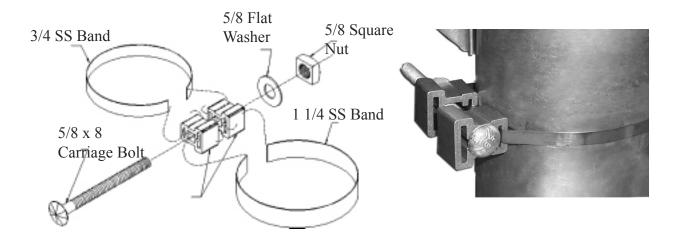
Catalog Number	Specifications
BAD1PLK-36	3/4" x 36" long stainless steel band
BAD1PLK-40	3/4" x 40" long stainless steel band
BAD1PLK-42	3/4" x 42" long stainless steel band
BAD1PLK-48	3/4" x 48" long stainless steel band
BAD1PLK-62	3/4" x 62" long stainless steel band
BAD1PLK-74	3/4" x 74" long stainless steel band
BAD1PLK-86	3/4" x 86" long stainless steel band

BAD2PLK -

1 1/4" width .044 thickness type 201 stainless steel band minimum tensile strength 95,000 PSI and 45,000 PSI minimum yield strength.

Catalog Number	Specifications
BAD2PLK-36	1 1/4" x 36" long stainless steel band
BAD2PLK-40	1 1/4" x 40" long stainless steel band
BAD2PLK-42	1 1/4" x 42" long stainless steel band
BAD2PLK-48	1 1/4" x 48" long stainless steel band
BAD2PLK-62	1 1/4" x 62" long stainless steel band
BAD2PLK-74	1 1/4" x 74" long stainless steel band
BAD2PLK-86	1 1/4" x 86" long stainless steel band

High strength grade 5 carriage head bolts available in 5/8" x 8", conforms to <u>ASTM A-449</u> specifications.





POWER-LOCK BANDING ACCESSORIES

BADPLK

Series includes 5/8" x 8" standard strength galvanized carriage head bolt, washer and nut, two 6061-T6 aluminum alloy power-lock sliding tensioners.



BMPPB-2

Multipurpose mounting bracket with 5/8" x 2" standard bolt, nut and lock washer. **<u>BMPPB-2HD</u>**

Multipurpose mounting bracket with 5/8" x 2" high strength bolt, nut and lock washer. **BMPPB-3**

Multipurpose mounting bracket with 5/8" x 3" standard bolt, nut and lock washer.

BMPPB-3HD

Multipurpose mounting bracket with 5/8" x 3" high strength bolt, nut and lock washer.



100 Foot Roll of Stainless Steel Band.

201 stainless steel minimal tensil strength 1000,00 PSI, 50,000 PSI minimum yield strength.

SST ROLL-75

.75" Stainless steel band 100' roll.

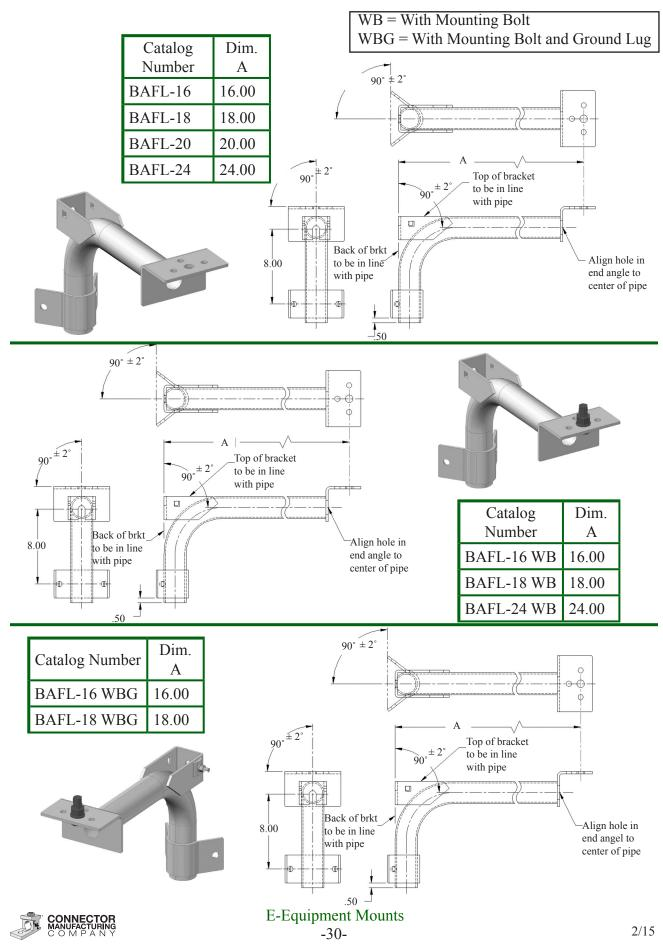
SST ROLL-125

1.25" Stainless steel band 100' roll.



E-Equipment Mounts -29-

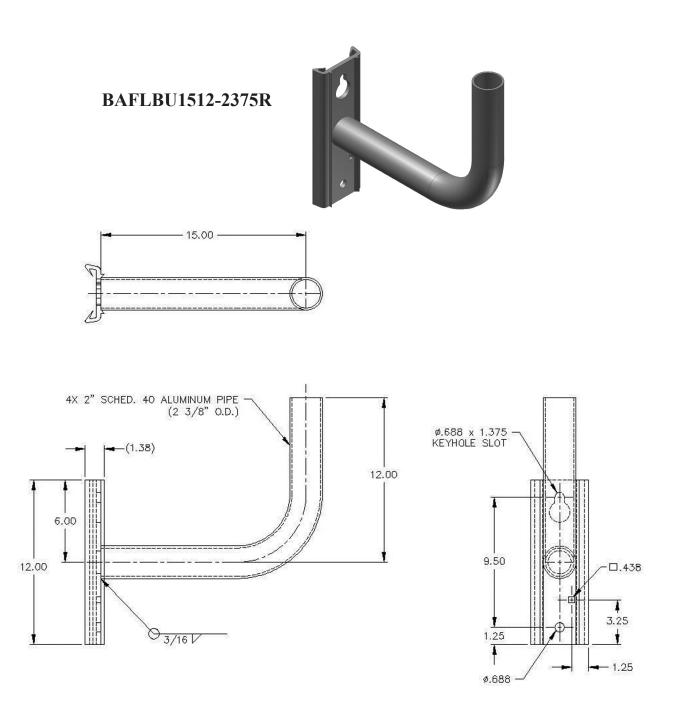
FLOODLIGHT BRACKETS



FLOODLIGHT BRACKETS

UPSWEEP FLOODLIGHT BRACKETS

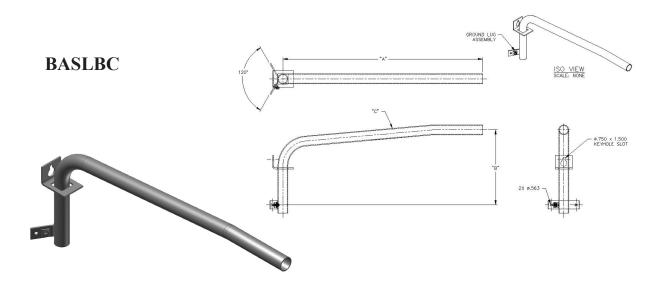
Available in bronze or black finish. Note: Use suffix "-BRZ" for Bronze finish, "-BLK" for Black finish.





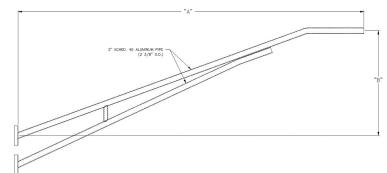
E-Equipment Mounts -31-


STREETLIGHT BRACKETS



Catalog Number	A Inches	B Inches	C Inches
BASLBC2412-166D	24	12	1 1/4" Shed 40 Pipe (1 5/8" O.D)
BASLBC4818-2375	48	18	2" Shed 40 Pipe (2 3/8" O.D)
BASLBC9630-2375	96	30	2" Shed 40 Pipe (2 3/8" O.D)
BASLBC7260-2375	72	60	2" Shed 40 Pipe (2 3/8" O.D)
BASLBC12060-2375	120	60	2" Shed 40 Pipe (2 3/8" O.D)

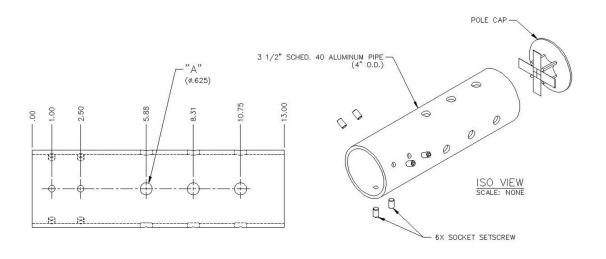
Catalag Number	А	В
Catalog Number	Inches	Inches
BASLBT14442-2375	144	42
BASLBT19254-2375	192	54
BASLBT24066-2375	240	66







TENON ADAPTERS



BATA

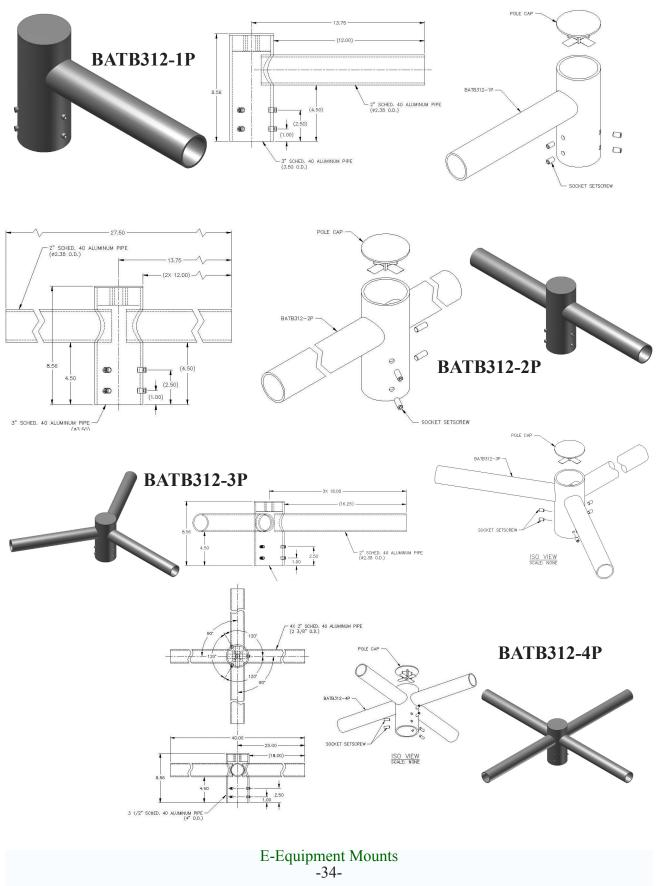


Consult the factory for the various sizes and configurations available.



TENON ADAPTERS

Available in bronze or black finish. Note: Use suffix "-BRZ" for Bronze finish, "-BLK" for Black finish.



CABLE POSITIONER

Cable Positioner

Installed unit consists of an aluminum saddle, a polyethylene foam double coated bonding tape with pressure sensitive synthetic polymer (rubber based) adhesive, and a helically cut polyethylene cable tie. Accepts outside cable diameters 3/4" to 3".



BACS820KIT



Installed



E-Equipment Mounts -35-

POLE MOUNT FIBER OPTIC BRACKET

LITESTORTM

- Made from **light weight** corrosion resistant aluminum (nearly 1/3 the weight of conventional steel designs)
- Large rounded hooks provide a means to store up to 150 feet of excess fiber optic cable for later use without the worry of sharp edges damaging the lines.
- Equipped with banding slots and through bolt keyholes, the BAFOB is designed to meet all of your most challenging mounting requirements
- **Designed with large project storage in mind the** BAFOB is shipped unassembled and boxed for convenient storage. Eight units fit in the 13" X 20" X 30" box (96 units per skid) and include all stainless-steel bagged hardware for quick field assembly
- Fully assembled the unit is just 26" wide x 29" tall
- All units come predrilled for use with most common splice case mounting

